



1st Grade Worksheet Bundle:

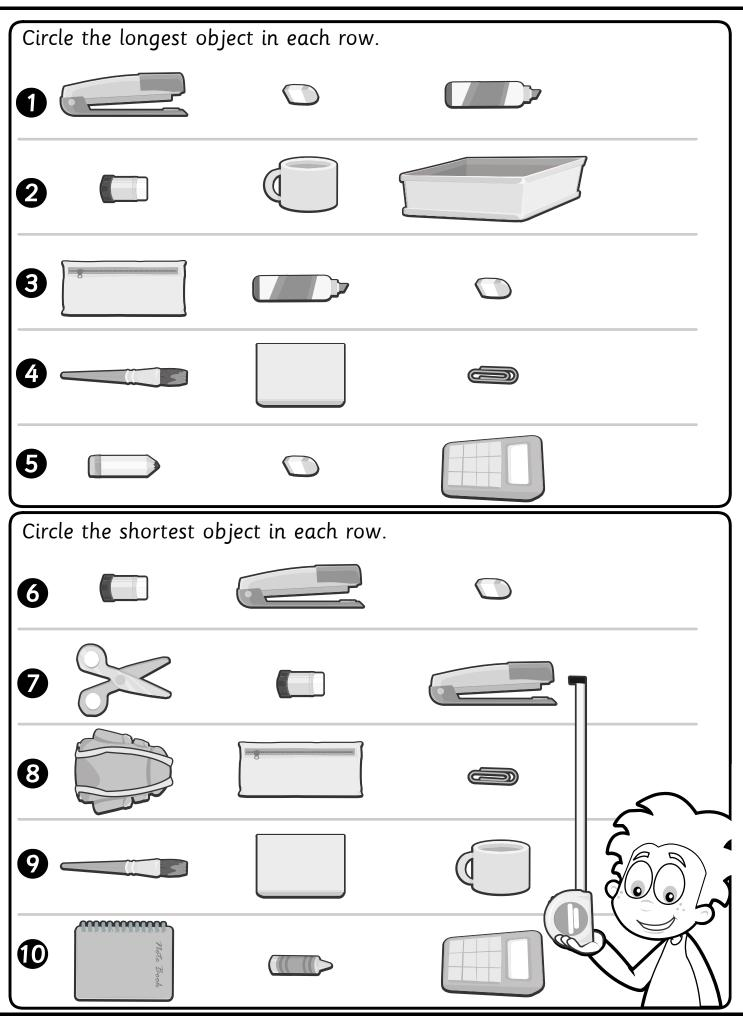
Volume Two

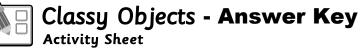
Printable math, reading, and literacy worksheets from Edmentum Exact Path and Reading Eggs.



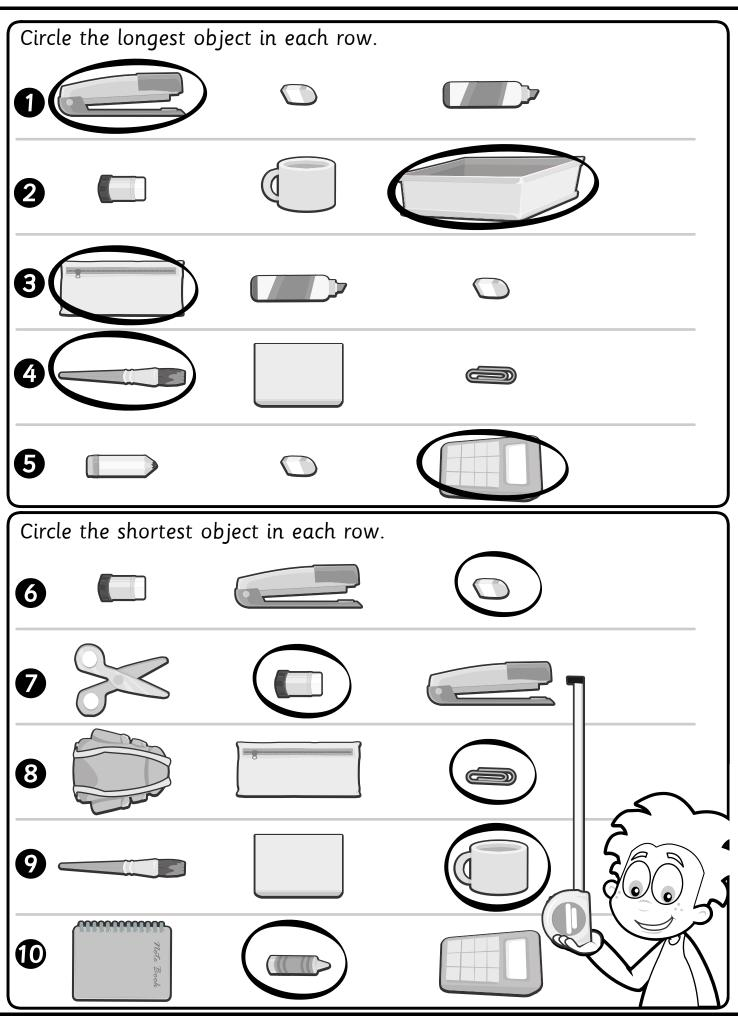


Class:





Class:



© Edmentum



Class:

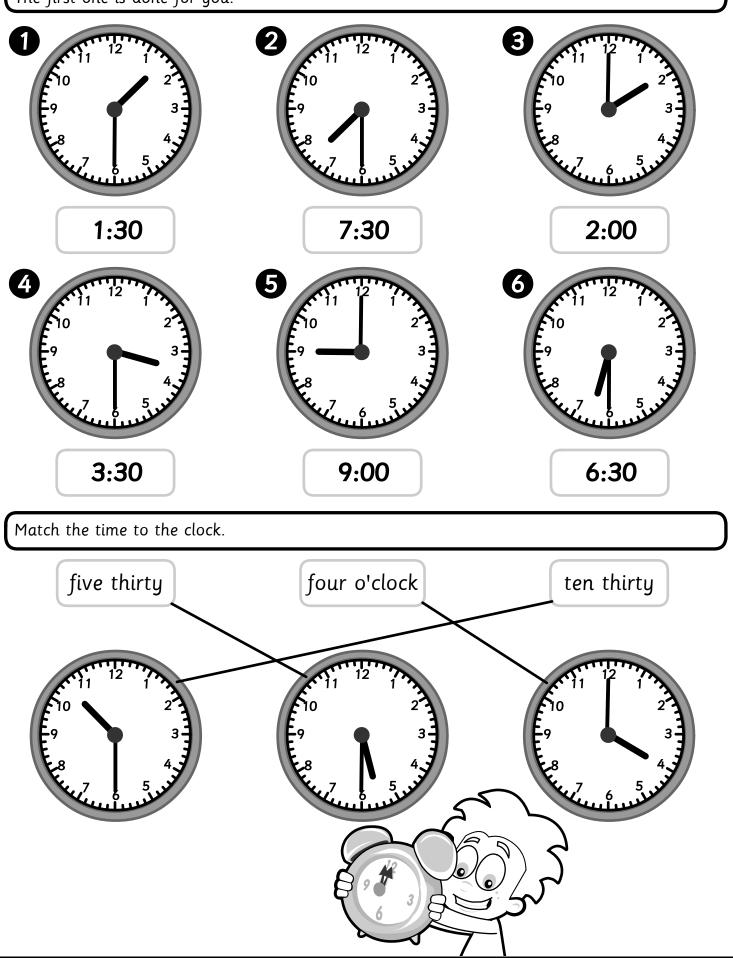
Write the digital time below each clock. The first one is done for you. 2 8 1 1:30 6 4 6 Match the time to the clock. four o'clock five thirty ten thirty

Clocking In - Answer Key Activity Sheet

Activity Name:

Class:

Write the digital time below each clock. The first one is done for you.

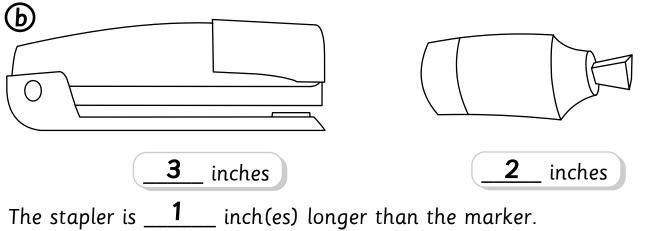


Measure of Success Activity Sheet Name: _____ Class: _____ Measure each object in centimeters. Tell the difference in length. centimeters centimeters The pencil is _____ centimeter(s) longer than the crayon. 2 \subset centimeters centimeters The pen is _____ centimeter(s) longer than the eraser. Measure each object in inches. Tell the difference in length. a inches inches The scissors are _____ inch(es) longer than the paperclip. **(b)** ____ inches inches

The stapler is _____ inch(es) longer than the marker.

Measure of Success - Answer Key Activity Sheet

Name:	Class	S:
Measure each object in cent Tell the difference in length		
<u>10</u> ce	entimeters	<u>5</u> centimeters
The pencil is <u>5</u> c	centimeter(s) longer than	the crayon.
7 centim	neters <u>5</u> centi	imeters
The pen is <u>2</u> cen	itimeter(s) longer than the	e eraser.
Measure each object in inch Tell the difference in length		
	<u>4</u> inches	2 inches
The scissors are 2	inch(es) longer than th	e paperclip.
_		





Class: Find the sum or difference. 8 - 4 = 3 + 7 = 9 + 6 = 16 – 7 = 9 – 5 = 4 + 7 = 8 + 6 = 10 - 5 =6 + 6 =5 + 3 = _ 13 - 6 = 8 – 2 = 5 - 3 =14 - 6 =8 + 7 = 11 - 7 = 4 + 3 =1 + 6 = 9 + 8 = 8 + 3 =6 - 2 =6 + 4 = 8 - 5 =7 - 5 =Ð


© Edmentum

🛐 Mech Me a Star - Answer Key

Activity Sheet Name:

Class:

Find the sum or difference.




© Edmentum

Museum Mishaps Activity Sheet

Name:

Class: _

Color the statue. Use the key to tell you what colors to use.




Museum Mishaps - Answer Key

Activity Sheet

Class:


Color the statue. Use the key to tell you what colors to use.

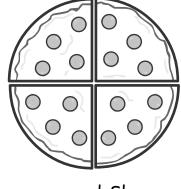





Class:

Color in the cakes below to answer the questions.

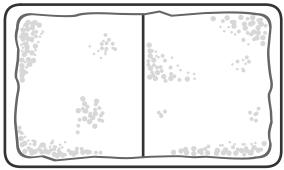




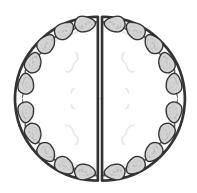
____equal Shares



_equal shares




_equal shares

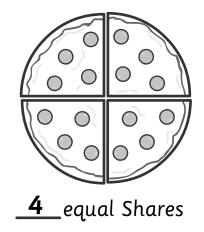


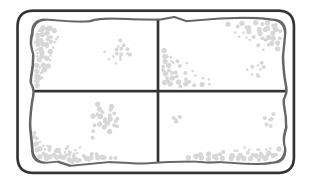
___equal shares

Class:


Color in the cakes below to answer the questions.



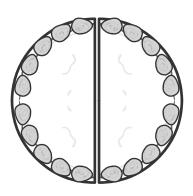




<u>4</u> equal shares



2_equal shares



2equal shares

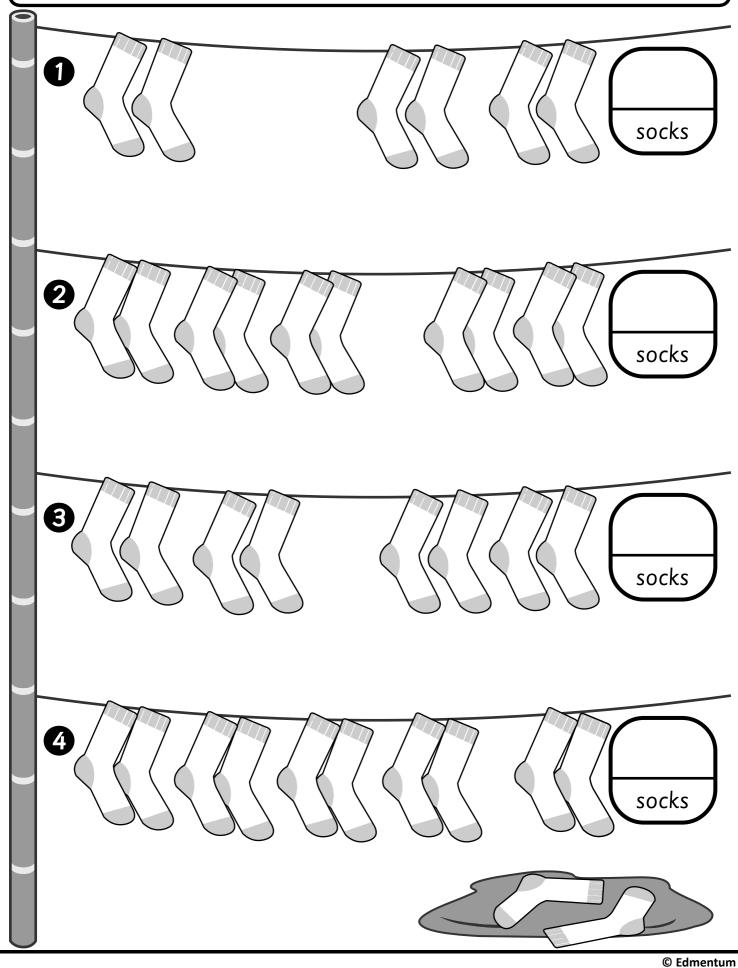
Sock and Roll

L Activity Sheet

Name:

Class:

Color each pair of socks on the line a different color. Then, find the number of socks on each clothesline.



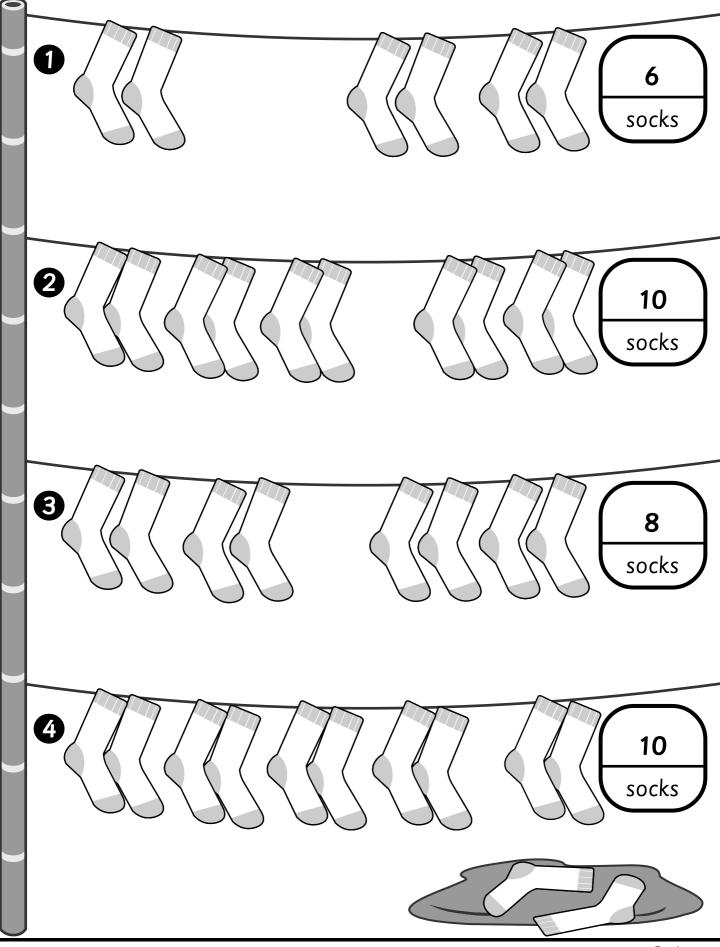


Sock and Roll - Answer Key

Activity Sheet

Class:

Color each pair of socks on the line a different color. Then, find the number of socks on each clothesline.





🔛 Activity Sheet

Name:

Class:

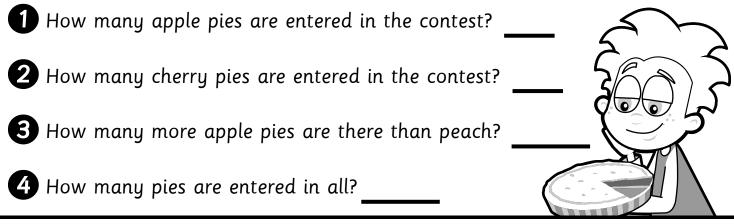
Use the picture graphs to answer each question.

	Favourite Animal at the Fair						
horses							
cows							
sheep							

- 1 How many people said horses are their favourite animal at the fair?
- **2** How many people said sheep are their favourite animal at the fair?
- **3** How many people like horses more than like cows?
- 4 How many people were asked about their favourite animal?

Pie Contest Entries

apple	$\bigcirc \bigcirc $
cherry	
peach	






] Ticket to Ride - Answer Key

📕 Activity Sheet

Class:

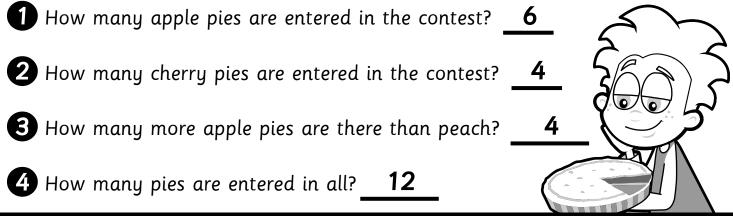
Use the picture graphs to answer each question.



4 How many people were asked about their favourite animal? **12**

Pie Contest Entries

apple	
cherry	
peach	



© Edmentum




Reading and Literacy


Word families

Lesson 81 · Worksheet 1

Match an initial letter with an end sound. Write the word and draw a picture in each box.

Name





2 Find the words. Color with red, what blue and have green.

W	i	t	h	W	h	а	t	h	а	V	е
h	a	V	е	W	i	t	h	w	h	а	t
W	h	а	t	h	а	V	е	W	i	t	h

3 Use the words **with**, **what** and **have** to complete the sentences.

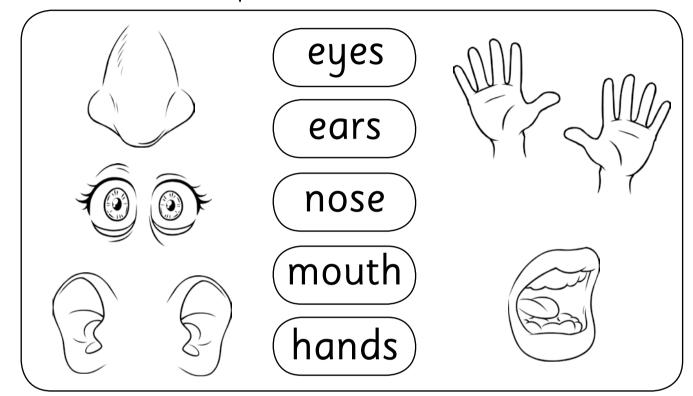


Vocabulary


Name

Lesson 81 · Worksheet 3

1 Join each word to a picture.



2 Label the picture.



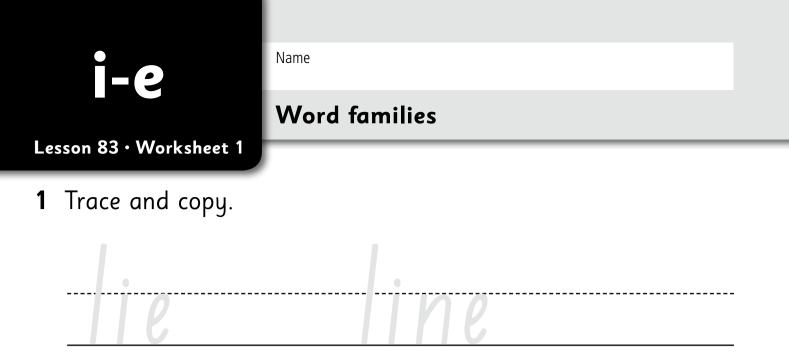


Read and write

Lesson 81 • Worksheet 4

Complete the sentences.






2 Circle the letters that make the **long i** sound.



3 Complete the **long i** words.



4 Draw nine fine pies.

1

I help my brother tie

his shoe laces.

Match the sentences to their pictures.

- My father helps me ride my bike.
- Our mother helps us with our homework.
- **2** Write a sentence using the words **help** and **sister**. Draw a picture.







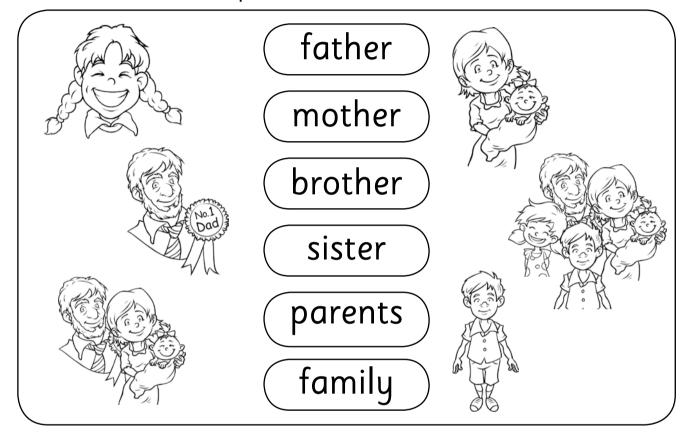


Vocabulary

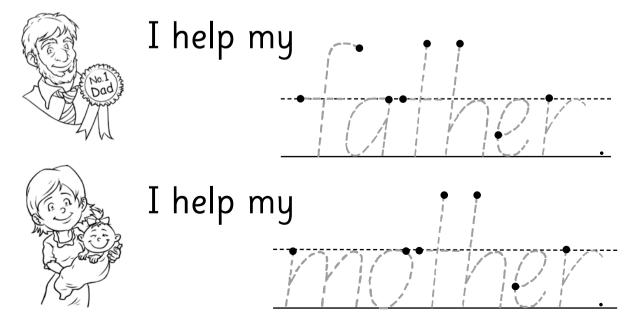
Name

Lesson 83 · Worksheet 3

1 Join each word to a picture.



2 Complete each sentence.



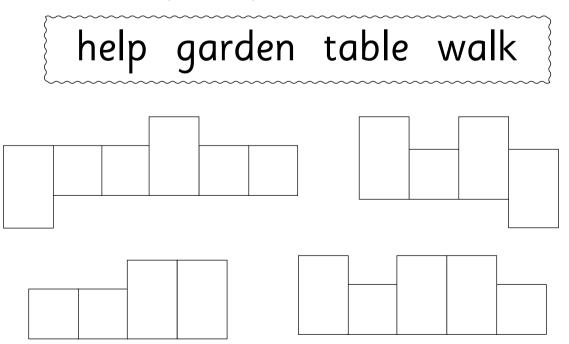
1 Match the jigsaw pieces and write the words.

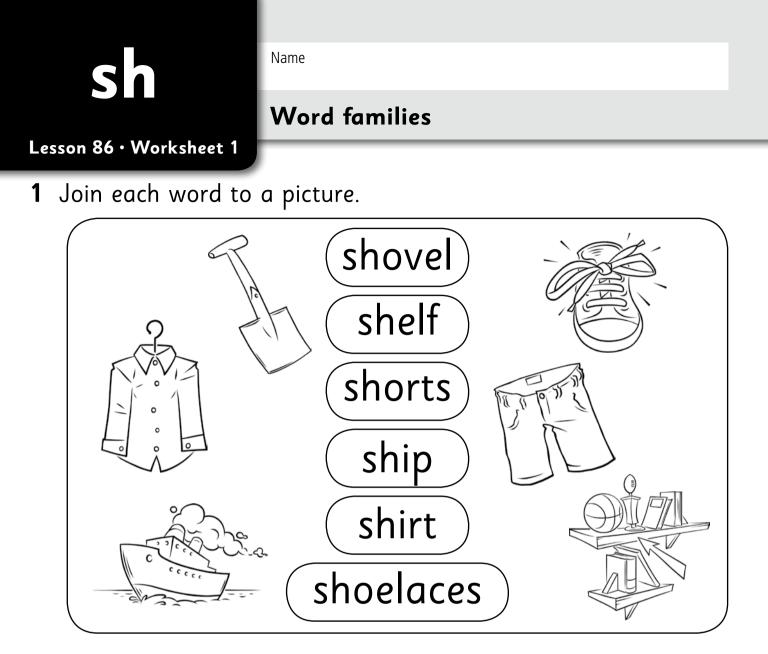
t t ide r ide r ike b c ike b c ie

2 Guess the word by its shape. Write each word in the correct box.

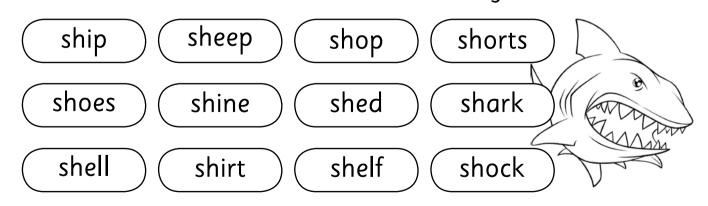
Check

Lesson 83 · Worksheet 4





2 Color the animal words **red** and the clothing words **blue**.



3 How many shiny things can you name?

sh

Lesson 86 · Worksheet 2

Read and write

Complete the sentences.

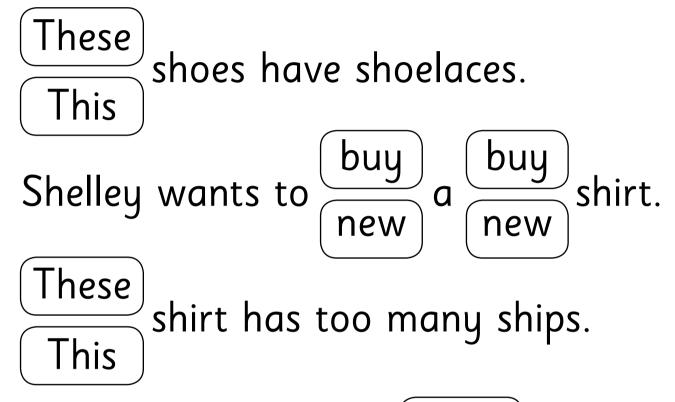


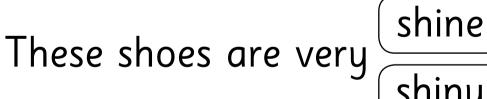


Check

Lesson 86 · Worksheet 4

1 Color the correct word. Cross out the wrong word.





2 Circle the rhyming words in each line.

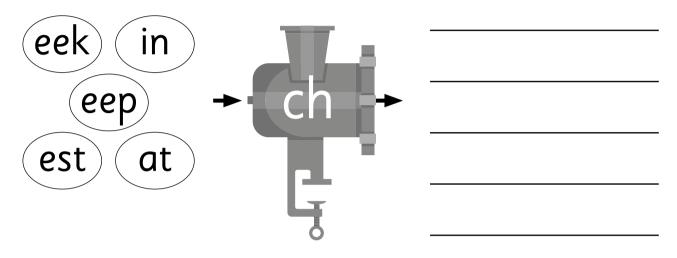
shine	tin	nine	pine	ne ship		
shirt	spike	like	spine	bike		




1

Put the word endings through the word machine.

What words can you make?

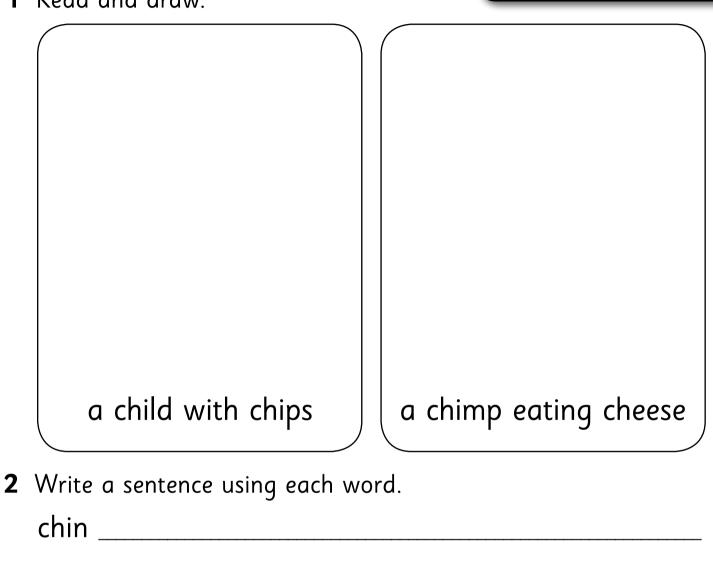


2 Match the words to a picture.



Read and write

1 Read and draw.



Lesson 88 · Worksheet 2

chat _____

chomp _____

ch	Name
	Vocabulary
Lesson 88 · Worksheet 3	
Finish the sentences	
	cheese chomp chat chin
	I can see some
	The moon has a big
	 The horse likes to
	•
	They like to

Check

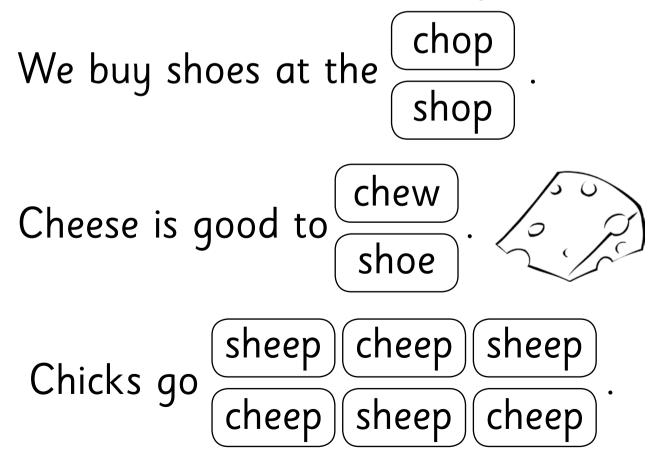
ch

Lesson 88 · Worksheet 4

1 Find the words. Color the **ch** words green and the **sh** words yellow.

S	h	е	d	С	h	е	е	р	Х
Z	С	h	i	р	S	h	е	е	р
S	h	0	е	W	С	h	а	i	n
С	h	е	е	k	S	h	i	n	е
W	S	h	0	р	С	h	0	р	u

2 Color the correct word. Cross out the wrong word.






Word families

Lesson 89 · Worksheet 1

1 Match the words to a picture.



2 Write the words.

chicken cherries chips cheese ship shell

1

Match the sentences to their pictures.

This little critter went to the supermarket.

She got a box of cherries.

He got a box of chocolates.

Read

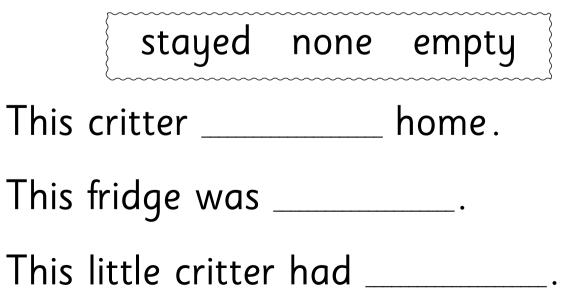
and write

Lesson 89 · Worksheet 2





2 Choose the correct word for each sentence.




Vocabulary

Name

Lesson 89 · Worksheet 3

1 Fill the cupboard. Write the things you can eat on the shelves.



2 Write a shopping list for yourself.

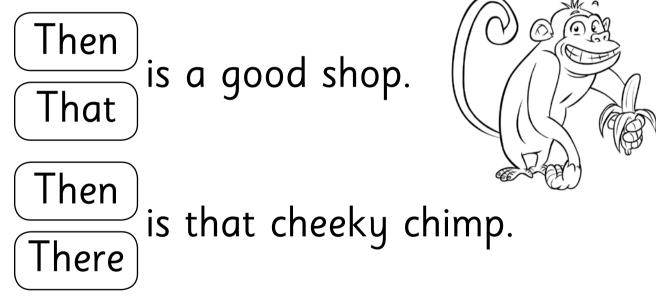
Lesson 89 · Worksheet 4

Check


1 Match the words that go together.

none	peach
apple	fridge
shop	empty
cupboard	supermarket

2 Choose the correct word.



3 Color the beginning sound.






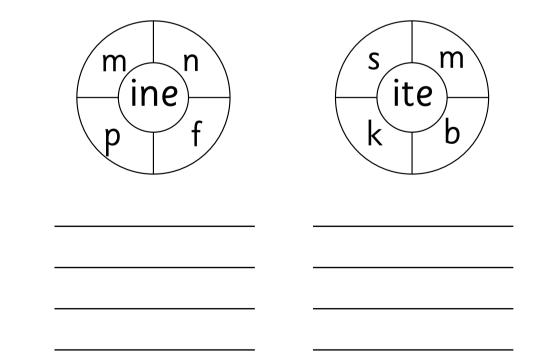
Word families 1

Lesson 92 · Worksheet 1

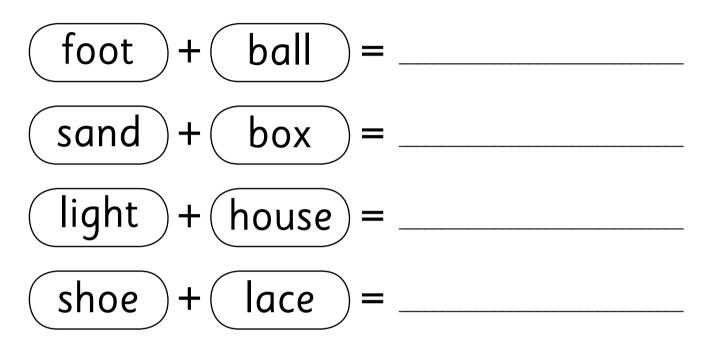
1 Join each word to a picture.



2 Use the word wheels to make words. Write the words.




1 Join the two words together. Write each new word.



Vocabulary

Lesson 92 · Worksheet 2

2 Join each word to a picture.



Word families 2

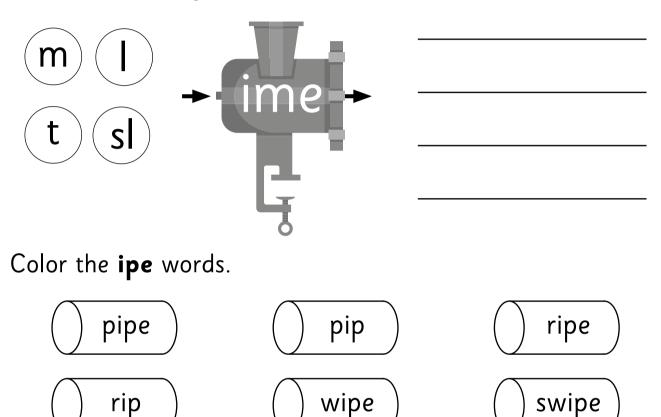
Lesson 92 · Worksheet 3

rip

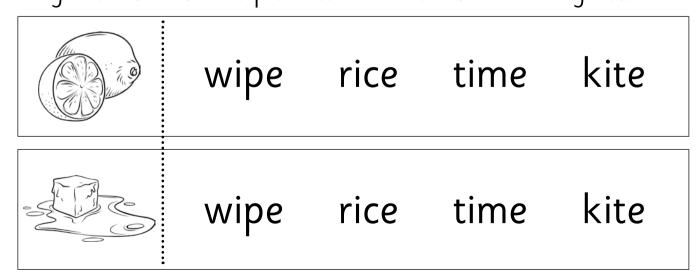
2

Put the letters through the word machine. 1 Write the words you make.

Name



Say the word for the picture. Find the word that rhymes. 3



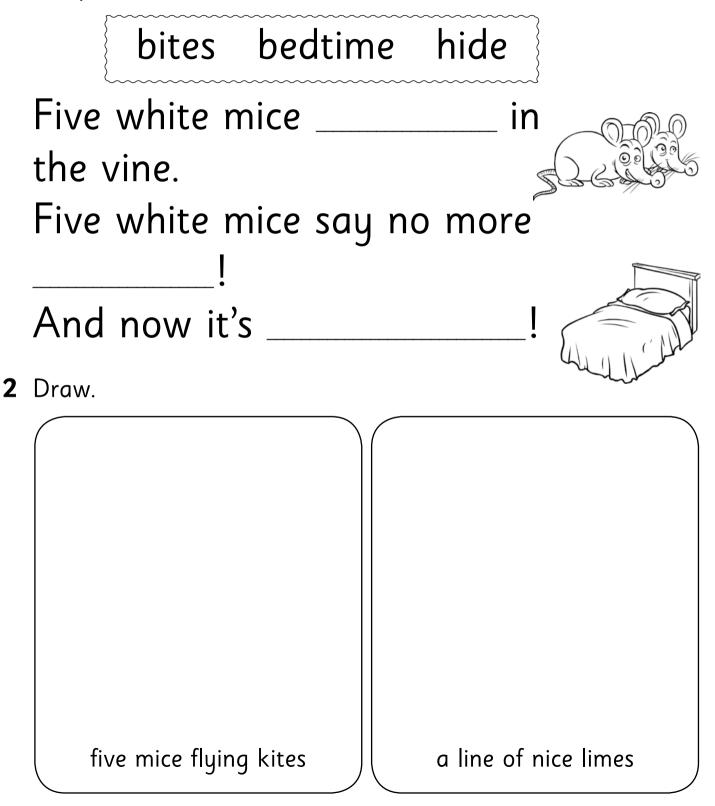
wipe

Check

ice

Lesson 92 · Worksheet 4

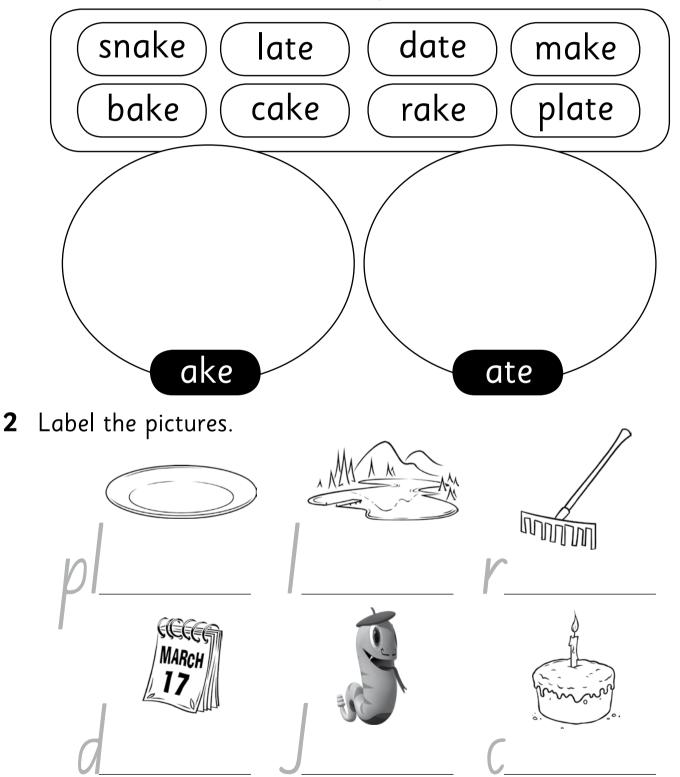
1 Complete each sentence.





Word families

Write the words on the correct plate.

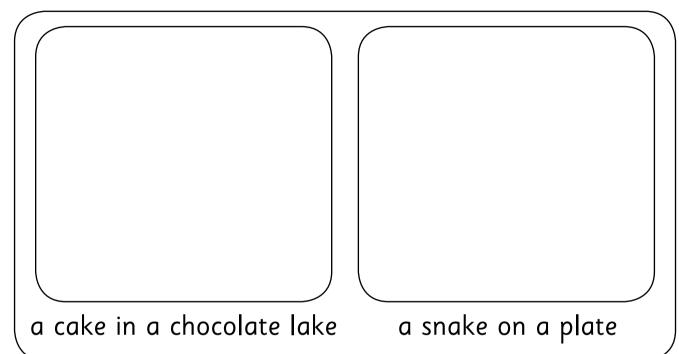




Read and write

Lesson 94 · Worksheet 2

1 Draw.



2 Read the clue. Write the word.


You use me to	You put your food
collect leaves.	on me.
I am a	I am a
r	pl
You can swim in me.	I taste yummy!
I am a	I am a
l	C

Vocabulary

Name

Lesson 94 · Worksheet 3

1 Match each word to a picture.



2 Color the correct word. Cross out the wrong word.
Jake wants to bake a rake cake.
"Quack!" said Fluff the snake duck.
Let's have a swim in the lake rooster.
I will tidy the leaves with this rake lake

1 Find the words.
 Color rake red, bake blue, lake yellow and cake green.

С	а	k	е	r	а	k	е
Ι	а	k	е	b	а	k	е
r	а	k	е	I	а	k	е
b	а	k	е	С	а	k	е

Check

2 Make a word with the letters on the fridge.



3 Draw a picture for this sentence.

Jake the snake has a cake on a plate.

Vowels

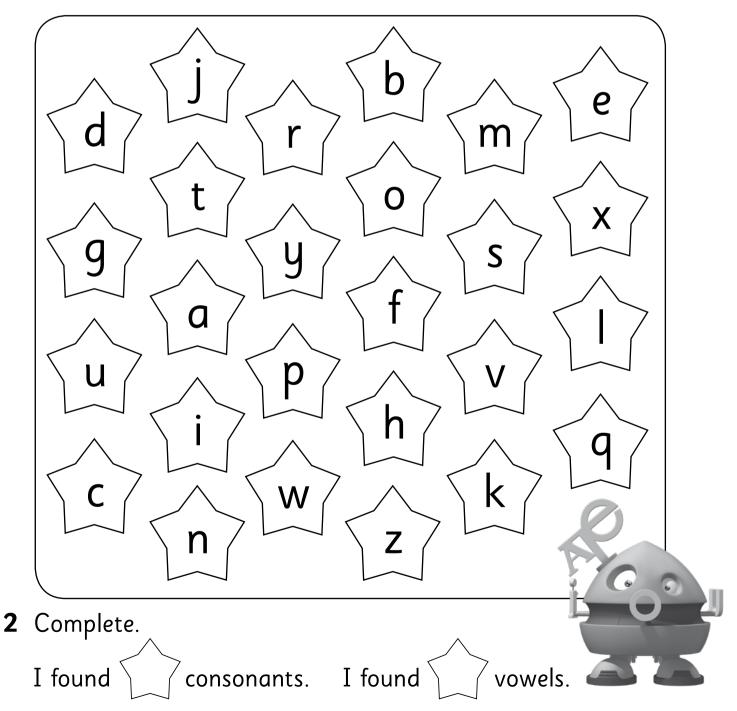
Lesson 97 · Worksheet 1

Name

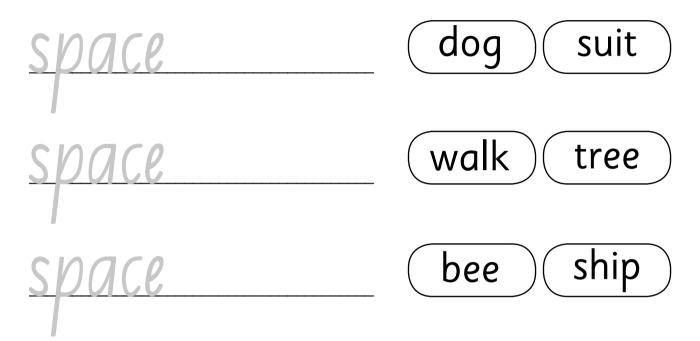
Phonics

The letters **a**, **e**, **i**, **o**, **u** are called **vowels**. The other letters are called **consonants**.

1 Colour the vowels **red**. Colour the consonants **blue**.



1 Join the right words to the word space to make compound words.

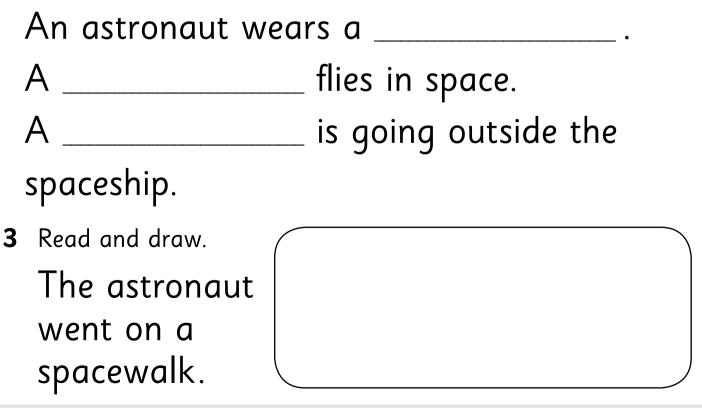


Read

and write

Lesson 97 · Worksheet 2

2 Use the compound words above to complete the sentences.




Vocabulary

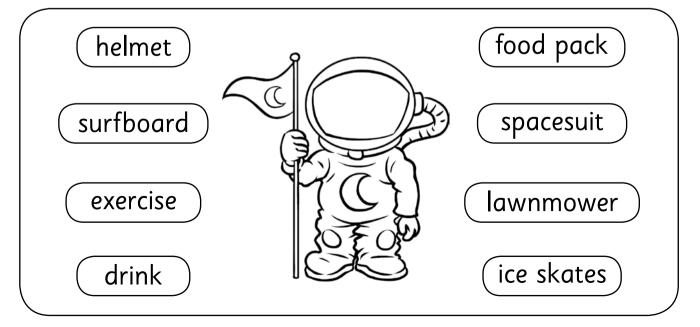
Name

Lesson 97 · Worksheet 3

1 Match the action words to the pictures.



2 Join the astronaut to the things they need in space.



Check

3

1 Say each word. Write in the vowel. p_n b_d m_p p_k m_g t_n

Vowels

2 Help Bunky boo get to school. Join up all the vowels.

